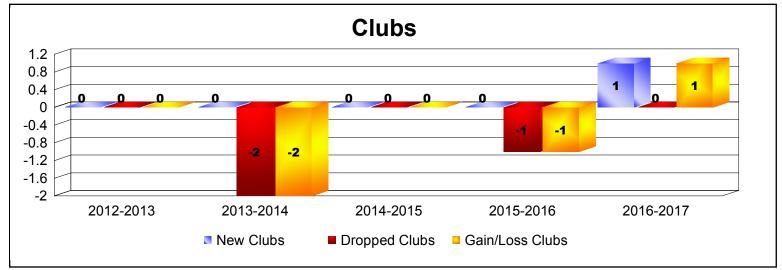
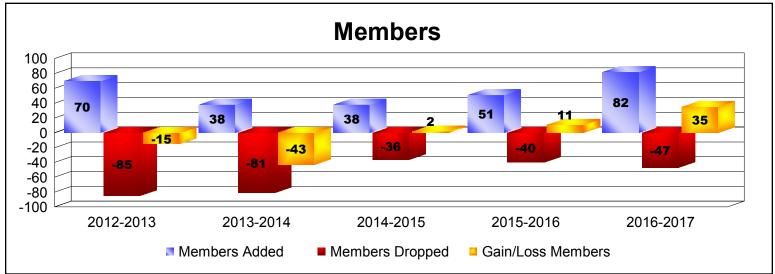
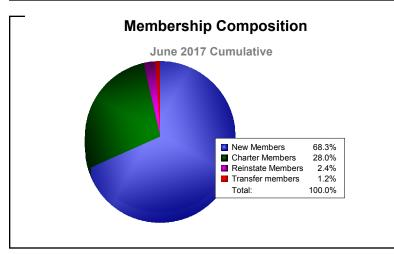
District 39 E

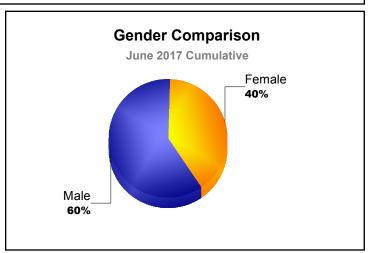
As of June 2017 Cumulative

Year	New Clubs	Dropped Clubs	Gain/ Loss Clubs	New Members	Charter Members	Reinstate Members	Transfer Members	Total Member Added	Total Members Dropped	Gain/ Loss Members
2012-2013	0	0	0	59	0	2	9	70	-85	-15
2013-2014	0	-2	-2	32	0	6	0	38	-81	-43
2014-2015	0	0	0	37	0	1	0	38	-36	2
2015-2016	0	-1	-1	48	0	2	1	51	-40	11
2016-2017	1	0	1	56	23	2	1	82	-47	35
Average	0	-1	0	46	5	3	2	56	-58	-2









MBR0065 Page 1 of 1 7/21/2017 12:52:56PM